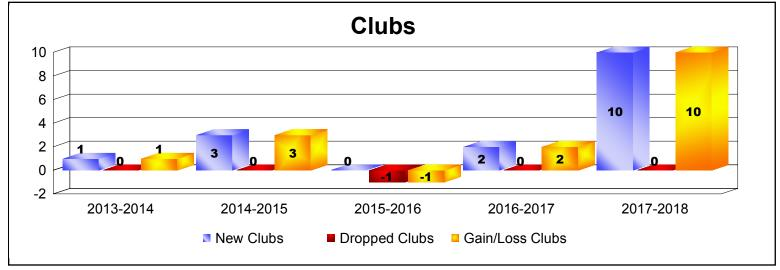
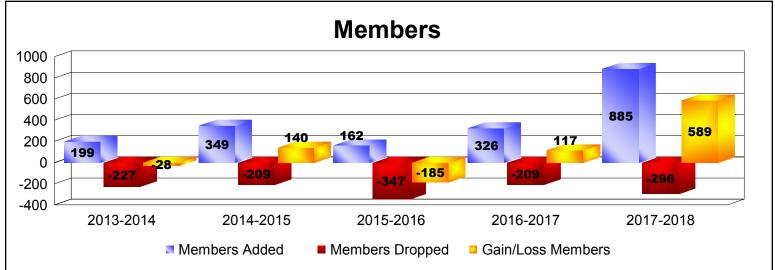
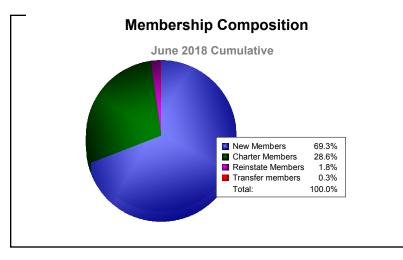
District 316 A

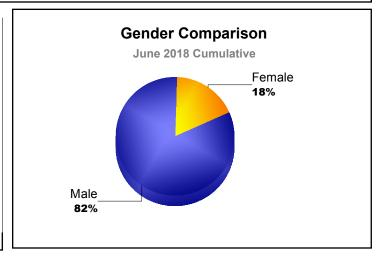
As of June 2018 Cumulative

Year	New Clubs	Dropped Clubs	Gain/ Loss Clubs	New Members	Charter Members	Reinstate Members	Transfer Members	Total Member Added	Total Members Dropped	Gain/ Loss Members
2013-2014	1	0	1	132	27	36	4	199	-227	-28
2014-2015	3	0	3	233	98	15	3	349	-209	140
2015-2016	0	-1	-1	132	2	25	3	162	-347	-185
2016-2017	2	0	2	216	57	31	22	326	-209	117
2017-2018	10	0	10	613	253	16	3	885	-296	589
Average	3	0	3	265	87	25	7	384	-258	127









MBR0065 Page 1 of 1 8/27/2018 9:26:19AM